


QUICK START GUIDE Model #009

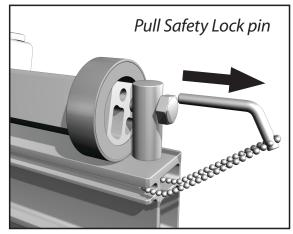
1

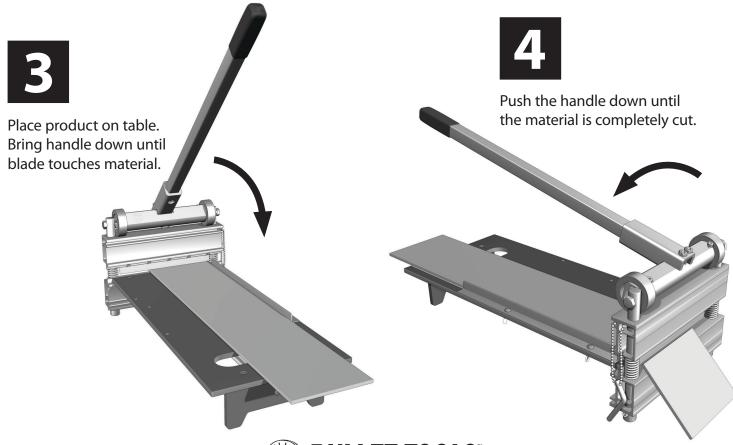
Insert handle into handle base until lock button clicks.



2

Gently push handle down, pull Safety Lock pin out, lift handle.





For warranty information & cut guide, visit BulletTools.com

